
How to Check your Internet Speed

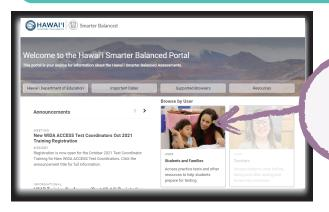
Before the day of the test, you should make sure your internet speed is fast enough for your child to take a test at home. The recommended speed is 200 kilobits per second. Your state offers a speed test to tell if your speed is fast enough.

If your internet connection is lost while your child is taking a test, your child's responses to the test questions will be saved and your child will be able to restart the test once they reconnect to the internet and sign in again. If this happens during a test, let your child's teacher know.

Follow these steps to check your internet speed:

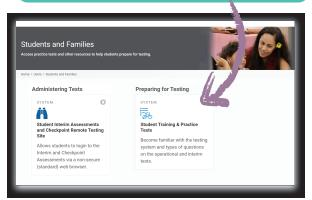


- Open Chrome or Firefox and go to: https://smarterbalanced.alohahsap.org/
- **2** Click Students and Families





Click Training & Practice
Tests



Click Run Diagnostics

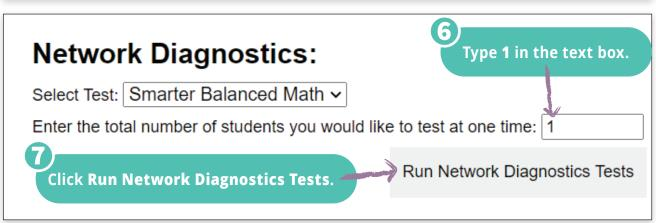




Select the test your child will be taking

If you are unsure which test to choose, check with your child's teacher. If your child will be taking more than one test, you should run the speed test for each test your child will be taking.

Netwo	k Diagnostics:		
	Select Test	~	
Enter the tot	Select Test	iju like	to test at one time:
	Smarter Balanced Math		
	Smarter Balanced ELA		Run Network Diagnostics Tests



The test will tell you if your internet speed is fast enough

Network Diag	nostics:		
Select Test: Smarter B	alanced Math 🗸		
Enter the total number o	f students you would li	ke to test at one time: 1	
		Run Network Diagnostics Tests	
Download Results:	Upload Results:		
0.200 Mbps download.	0.200 Mbps upload.		
Bandwidth Summary:			

